



# KT-LED36T8-96P-850-D

T8 I FD I AMP

#### **DESCRIPTION**

36W T8 LED | 5000K | > 80 CRI | High-Efficiency | 8-Foot





#### **PRODUCT FEATURES**

- Replacement for conventional T8/T12 8-foot single-pin fluorescent lamp
- Double-ended line voltage wiring: Connect power to each end for simplified installation
- Approximately 50% more energy efficient than standard F96T12 lamps
- Environmentally friendly: No mercury used
- Instant startup
- Includes 2 C-clips to be installed with the lamps into the fixture ballast cover to prevent any potential undesired lamp twisting or sagging
- Frosted lens elimates pixelation
- UL Classified
- Operating temperature: -20°C/-4°F to 55°C/131°F
- Integral driver (Isolated) eliminates the need for external driver or ballast

c Sus Rohs Compliant

- 100+ lumens per watt
- 50.000+ hour lifetime
- Plastic lens with aluminum backing

#### **OPERATING SPECIFICATIONS**

#### **ELECTRICAL CHARACTERISTICS**

Input Voltage	Power Consumption	Power Factor	Input Current
120-277Vac	36W	>0.9	0.30A @ 120V 0.14A @ 277V

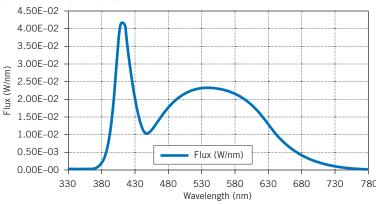
#### PHOTOMETRIC CHARACTERISTICS

Color Temperature (CCT)	5000K	
Luminous Flux	4000 Im	
Color Rendering Index (CRI)	>80	
Efficacy	111 lm/W	
Beam Angle	120°	

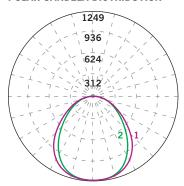
#### **RATED LIFE**

L70 (Hours)	50,000
L/U (Hours)	30,000

#### **SPECTRAL DISTRIBUTION**



#### **POLAR CANDELA DISTRIBUTION**



**Located at:**Horizontal Angle = 0
Vertical Angle = 0

- Violet Vertical Plane through Horizontal Angles (90–270)
- 2 Green Vertical Plane through Horizontal Angles (0–180)

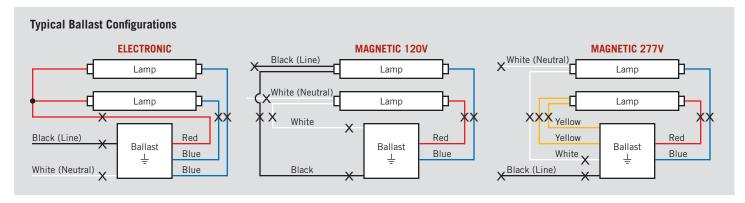




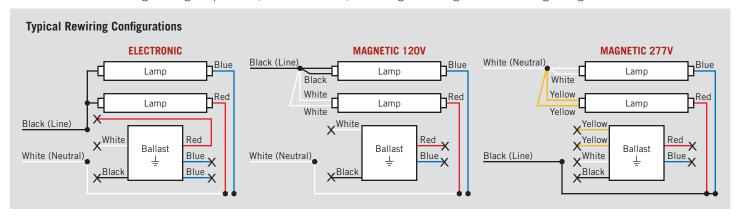
# KT-LED36T8-96P-850-D

## WIRING INSTRUCTIONS


1. Identify ballast configuration as shown below and cut all wires connected to the ballast accordingly.



- 2. Confirm that the lampholders in the fixture are single-pin Fa8 lampholders. These DirectDrive LED tubes require single-pin Fa8 lampholders.
- 3. Rewire the fixture using existing lampholders, as shown below, according to the original ballast wiring configuration.



### PHYSICAL CHARACTERISTICS



#### LAMP DIMENSIONS

A (Body Length)	93.31"	
B (Illuminated Length)	91.50"	
C (Cross-section: Width × Height)	1.08" × 1.31"	

**NOMINAL LENGTH: 96"** BASE TYPE: Fa8 (Single-Pin)





# KT-LED36T8-96P-850-D

T8 LED LAMP

## **ORDERING INFORMATION**

ORDER CODE	PACKAGING STYLE	PACK QTY.	ITEM STATUS
KT-LED36T8-96P-850-D-DP	Distributor Pack (Individual Cartons)	20	Quick Ship

#### **CATALOG NUMBER BREAKDOWN**

KT-LED36T8-96P-850-D-DP

- 1 Keystone Technologies
- 2 LED Lamp
- 3 Wattage
- 4 Lamp Type
- 5 Nominal Length (Inches)
- 6 Plastic/Aluminum Case
- **7** 800 Series
- 8 Color Temperature
- 9 Direct Drive Series
- 10 Packaging Style