



KT-LED12T5HE-36GC-835-DX2

T5 LED LAMP

DESCRIPTION

12W T5 LED | 3500K | >83 CRI | High-Efficiency | Single- or Double-Ended Wiring









LAMP TYPE: Linear **BULB TYPE: T5 LED** BASE TYPE: G5 (Miniature Bi-Pin) WATTAGE: 12W **COLOR TEMPERATURE: 3500K COLOR RENDERING INDEX (CRI):** >83 **WARRANTY:** 5 Years



PRODUCT FEATURES

- Replacement for conventional fluorescent lamp
- Single- or double-ended wiring
- 50,000+ hour lifetime
- Environmentally friendly: No mercury used
- Instant startup
- Direct replacement for F21T5 fluorescent lamp
- Frosted lens eliminates pixelation

- Integral driver (isolated) eliminates the need for external driver or ballast
- Improved lamp durability with shatterproof coated glass
- Operating temperature: -20°C/-4°F to 45°C/113°F
- 125 Lumens per Watt
- UL Classified
- ETL Sanitation listed NSF/ANSI Standard 2—Food Equipment

OPERATING SPECIFICATIONS

ELECTRICAL CHARACTERISTICS

Input Voltage	Power Consumption	Power Factor	Input Current
120-277Vac	12W	>0.9	105mA @ 120V 45mA @ 277V

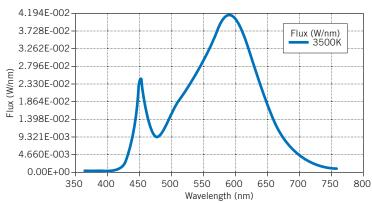
PHOTOMETRIC CHARACTERISTICS

3500K	
1500 lm	
>83	
125 lm/W	
140°	
280°	

RATED LIFE

L70 (Hours) 50),000
-----------------------	-------

SPECTRAL DISTRIBUTION



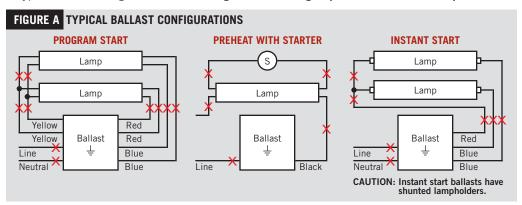




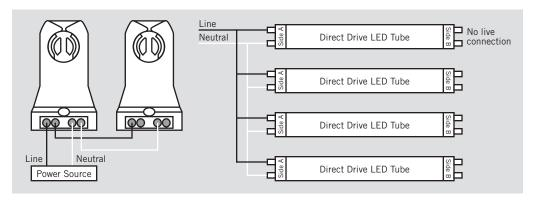
KT-LED12T5HE-36GC-835-DX2

SINGLE-ENDED WIRING DIAGRAM

 Cut all existing connections to ballast as shown below and remove ballast. See Figure A for typical ballast configurations. Note: Single-ended wiring requires non-shunted lampholders.



2. Rewire fixture as shown below.



TYPICAL NON-SHUNTED LAMPHOLDER

CAUTION: FOR SINGLE-ENDED WIRING USE ONLY NON-SHUNTED LAMPHOLDERS.

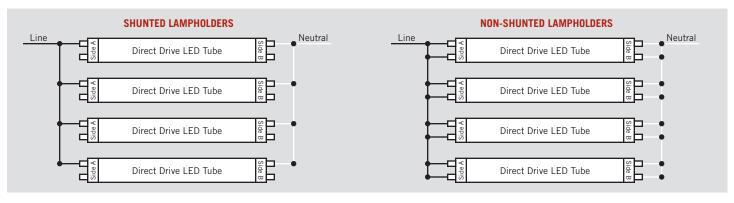
Connect wires directly to these terminals

For Single-ended wiring, do not install product in a fixture with shunted lampholders (found in all fixtures using instant start ballasts). If the current lampholders are shunted, remove them and replace them with non-shunted lampholders. Make new connections directly to terminals as indicated above. Keystone can provide any style replacement lampholders. Call us at 800-464-2680.

DOUBLE-ENDED WIRING DIAGRAM

- 1. Cut all existing connections to ballast as shown below and remove ballast. See Figure A above for typical ballast configurations.
- 2. Re-wire fixture as shown below. For double-ended wiring, use either shunted or nonshunted lampholders.

NOTE: There should not be any exposed wires at the end of installation.








KT-LED12T5HE-36GC-835-DX2

PHYSICAL CHARACTERISTICS



LAMP DIMENSIONS

A (Body Length)	33.38"	
B (Illuminated Length)	29.56"	
C (Diameter)*	0.82"	

NOMINAL LENGTH: 36"

BASE TYPE: G5 (Miniature Bi-Pin)

*Though nominally referred to as a T5, this lamp has a T6 diameter.

ORDERING INFORMATION

ORDER CODE	CARTON QUANTITY	EASY CODE	UPC
KT-LED12T5HE-36GC-835-DX2	25 pcs	ZPT-09	843654130460

CATALOG NUMBER BREAKDOWN

KT-LED12T5HE-36GC-835-DX2

- 1 Keystone Technologies
- 2 LED Lamp
- 3 Wattage
- 4 Lamp Type
- 5 Nominal Length (Inches)
- 6 Shatter-Proof Coated Glass
- **7** 800 Series
- 8 Color Temperature
- 9 Single- or Double-Ended Wiring