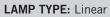




KT-LED9T5HE-24GC-840-DX2

DESCRIPTION

9W T5 LED | 4000K | >83 CRI | High-Efficiency | Single- or Double-Ended Wiring



BULB TYPE: T5 LED

BASE TYPE: G5 (Miniature Bi-Pin)

WATTAGE: 9W

COLOR TEMPERATURE: 4000K

COLOR RENDERING INDEX (CRI): >83

WARRANTY: 5 Years

PRODUCT FEATURES

- Replacement for conventional fluorescent lamp
- Single- or double-ended wiring
- 50,000+ hour lifetime
- Environmentally friendly: No mercury used
- Instant startup
- Direct replacement for F14T5 fluorescent lamp
- Frosted lens eliminates pixelation



• Integral driver (isolated) eliminates the need for external driver or ballast

133 lm/W

140°

280°

- Improved lamp durability with shatterproof coated glass
- Operating temperature: -20°C/-4°F to 45°C/113°F
- 133 Lumens per Watt
- UL Classified
- ETL Sanitation listed NSF/ANSI Standard 2—Food Equipment

OPERATING SPECIFICATIONS

ELECTRICAL CHARACTERISTICS

Input Voltage	Power Consumption	Power Factor	Input Current
120-277Vac	9W	>0.9	80mA @ 120V 35mA @ 277V

PHOTOMETRIC CHARACTERISTICS				
Color Temperature (CCT)	4000K			
Luminous Flux	1200 lm			
Color Rendering Index (CRI)	>83			

Efficacy Beam Angle

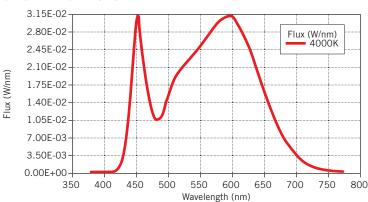
Visible Light Area

RATED LIFE

Compliant SYEAR

L70 (Hours) 50,000

SPECTRAL DISTRIBUTION



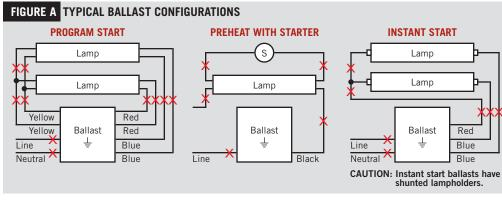


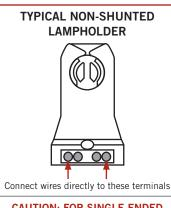


KT-LED9T5HE-24GC-840-DX2

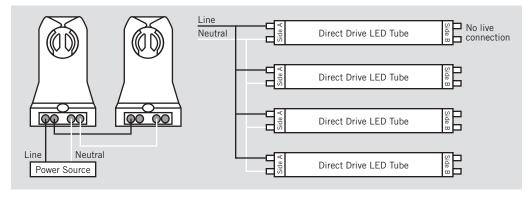
SINGLE-ENDED WIRING DIAGRAM

1. Cut all existing connections to ballast as shown below and remove ballast. See *Figure A* for typical ballast configurations. **Note: Single-ended wiring requires non-shunted lampholders.**





2. Rewire fixture as shown below.



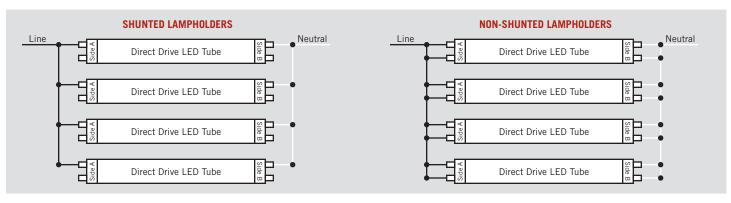
CAUTION: FOR SINGLE-ENDED WIRING USE ONLY NON-SHUNTED LAMPHOLDERS.

For Single-ended wiring, do not install product in a fixture with shunted lampholders (found in all fixtures using instant start ballasts). If the current lampholders are shunted, remove them and replace them with non-shunted lampholders. Make new connections directly to terminals as indicated above. Keystone can provide any style replacement lampholders. Call us at 800-464-2680.

DOUBLE-ENDED WIRING DIAGRAM

- 1. Cut all existing connections to ballast as shown below and remove ballast. See Figure A above for typical ballast configurations.
- **2.** Re-wire fixture as shown below. For double-ended wiring, use either shunted or nonshunted lampholders.

NOTE: There should not be any exposed wires at the end of installation.








KT-LED9T5HE-24GC-840-DX2

PHYSICAL CHARACTERISTICS



LAMP DIMENSIONS

A (Body Length)	21.56"	
B (Illuminated Length)	17.63"	
C (Diameter)*	0.82"	

NOMINAL LENGTH: 24"

BASE TYPE: G5 (Miniature Bi-Pin) *Though nominally referred to as a T5, this lamp has a T6 diameter.

ORDERING INFORMATION

ORDER CODE	CARTON QUANTITY	EASY CODE	UPC
KT-LED9T5HE-24GC-840-DX2	25 pcs	QVB-65	843654130446

CATALOG NUMBER BREAKDOWN

KT-LED9T5HE-24GC-840-DX2

- **1** Keystone Technologies
- 2 LED Lamp
- 3 Wattage
- 4 Lamp Type
- **5** Nominal Length (Inches)
- 6 Shatter-Proof Coated Glass
- 7 800 Series
- 8 Color Temperature
- 9 Single- or Double-Ended Wiring