

KT-LED12.5T8-48GC-8XX-DX2

T8 LED LAMP

DESCRIPTION













LAMP TYPE: Linear **BULB TYPE: T8 LED** BASE TYPE: G13 (Medium Bi-Pin) **WATTAGE: 12.5W COLOR TEMPERATURE: 3000-5000K** COLOR RENDERING INDEX (CRI): >83 **WARRANTY:** 5 Years

PRODUCT FEATURES

- Replacement for Conventional Fluorescent Lamp
- Single or Double-Ended Wiring
- 50,000+ Hour Lifetime
- Approximately 40% More Energy Efficient that Standard F32T8 Lamps

12.5W T8 LED | 3000-5000K | >83 CRI | High Efficiency | Single or Double-ended Wiring

- Environmentally Friendly: No Mercury Used
- Instant Startup
- Frosted Lens Eliminates Pixelation
- UL Classified
- Operating Temperature: -20°C/-4°F to 45°C/113°F

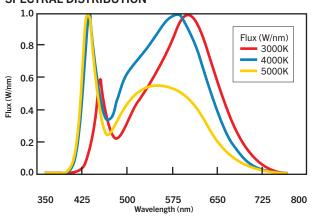
- Integral Driver (Isolated), Eliminates the Need for External Driver or Ballast
- 110+ Lumens per Watt
- Improved Lamp Durability with Shatterproof Coated Glass
- ETL Sanitation Listed NSF/ANSI Standard 2 Food Equipment
- · Listed on DLC QPL
- Lamp is dimmable when used with an appropriate dimming accessory (purchased separately). Contact Keystone for more details to find out what is best for the intended application.

ELECTRICAL AND PERFORMANCE SPECIFICATIONS

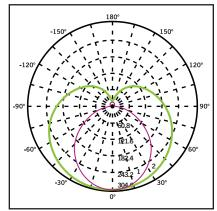
Catalog Number	Input Voltage	Power Consumption	Color Temperature (CCT)	Luminous Flux	Efficacy	Beam Angle	Visible Light Area	Power Factor	Input Current	Rated Life
KT-LED12.5T8-48GC-830-DX2	120-277	~12.5W	3000K	1700 lm	129 lm/W	240º	325 <u>°</u>	>0.9	0.12A @ 120V 0.05A @ 277V	L70 (Hours) 50,000
KT-LED12.5T8-48GC-835-DX2			3500K	1700 lm	129 lm/W					
KT-LED12.5T8-48GC-840-DX2	Vac		4000K	1750 lm	132 lm/W					
KT-LED12.5T8-48GC-850-DX2			5000K	1850 lm	139 lm/W					

PHOTOMETRIC SPECIFICATIONS

SPECTRAL DISTRIBUTION



POLAR CANDELA DISTRIBUTION



Maximum Candela = 1248.55 Located at Horizontal Angle = 0, Vertical Angle 0

- 1. Violet Vertical Plane through Horizontal Angles (90-270)
- 2. Green Vertical Plane through Horizontal Angles (0-180)

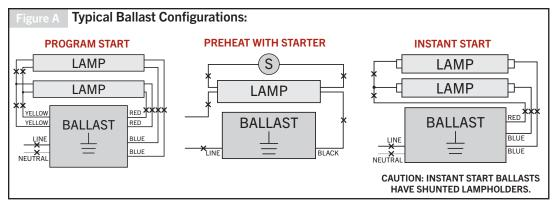


KT-LED12.5T8-48GC-8XX-DX2

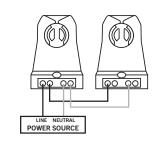
T8 LED LAMP

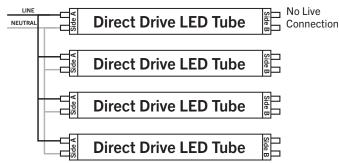
SINGLE-ENDED WIRING DIAGRAM

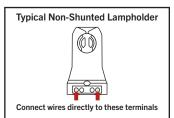
1. Cut all existing connections to ballast as shown below and remove ballast. See Figure A for typical ballast configurations. **Note:** Single-ended wiring requires non-shunted lampholders.



2. Re-wire fixture as shown below.







CAUTION: For Singleended wiring use only non-shunted lampholders.

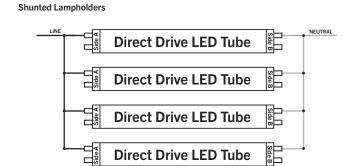
For Single-ended wiring, do not install product in a fixture with shunted lampholders (found in all fixtures using instant start ballasts). If the current lampholders are shunted, remove them and replace them with non-shunted lampholders. Make new connections directly to terminals as indicated above.

Keystone can provide any style replacement lampholders. Call us at 800-464-2680.

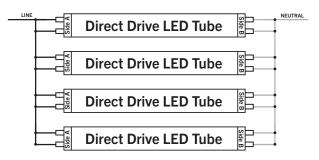
DOUBLE-ENDED WIRING DIAGRAM

- 1. Cut all existing connections to ballast as shown below and remove ballast. See Figure A above for typical ballast configurations.
- 2. Re-wire fixture as shown below. For Double-ended wiring, use either shunted or nonshunted lampholders.

Note: There should not be any exposed wires at the end of installation.



Nonshunted Lampholders



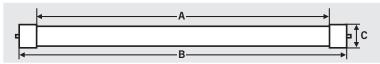


KT-LED12.5T8-48GC-8XX-DX2

T8 LED LAMP

PHYSICAL SPECIFICATIONS

LAMP DIMENSIONS



A (Illuminated Length)	42.63"
B (Body Length)	47.15"
C (Diameter)	1.10"

NOMINAL LENGTH: 48" BASE TYPE: G13 (Medium Bi-Pin)

ORDERING INFORMATION

ORDER CODE	PACK QTY.	EASY CODE	UPC	DLC PRODUCT ID
KT-LED12.5T8-48GC-830-DX2	25	DJE-07	843654129303	PN5Q5R05
KT-LED12.5T8-48GC-835-DX2	25	WJQ-86	89094901856	PSCP2NFK
KT-LED12.5T8-48GC-840-DX2	25	PYQ-48	89094901857	PUIPC2PH
KT-LED12.5T8-48GC-850-DX2	25	VHC-91	89094901858	PJXLWCCW

CATALOG NUMBER BREAKDOWN

KT-LED12.5T8-48GC-8XX-DX2-CP

- 1 Keystone Technologies
- 2 LED Lamp
- 3 Wattage
- 4 Lamp Type
- 5 Nominal Length (Inches)
- 6 Glass Coated
- 7 80 CRI
- **8** Color Temperature
- 9 Single- or Double-Ended Wiring
- 10 Packaging Style