



KTSL-FC2-12V-SM-PIR

INTEGRATED FIXTURE CONTROLLER

DESCRIPTION

Bluetooth mesh wireless low voltage individual fixture controller for SmartLoop system with integrated daylight and PIR motion sensors.

APPLICATION

Ideal for small- to medium-size systems, such as schools and offices. Installs directly into 0-10V fixtures with available 12V auxiliary power.













PRODUCT FEATURES

- Small form factor for unobtrusive installation
- 0-10V control wires for integration with most commercially available fixtures
- 12VDC input (use driver with 12V aux power)
- Installs via 3/8" drilled hole on fixture sheetmetal. Simply drill, route the wires and threaded collar through, and tighten nut to lock into place.
- Driver should be dim-to-off, no relay control on sensor
- Commissioned via SmartLoop mobile app for iPhone and Android

- Controlled via SmartLoop mobile app, keypad, and sensors
- Utilizes Bluetooth mesh technology for reliable and secure wireless communication
- Power outage recovery defaults to automatic on state
- Indicator LED communicates device status
- UL2043 certified for plenum installations
- Suitable for dry and damp locations

ELECTRICAL SPECIFICATIONS

Input Voltage	10-15VDC
Power Consumption	0.2W
RF Transmit Power	8dBm
Max 0-10V Sinking Current	10mA
Wireless Frequency	2.4GHz
Wireless Range (Open Air)	100ft
Wireless Protocol	Bluetooth 4.2
Sensor Detection Height	16' max
Sensor Detection Angle	120°
Daylight Harvesting Range	100-1000 lux

FACTORY SETTINGS

Photo Sensor	Enabled
Motion Sensitivity	100%
Motion Sensor	Enabled
Motion Mode	Occupancy
Hold Time	20m
Standby Time	1m
Standby Percentage	50%

ENVIRONMENTAL SPECIFICATIONS

Operating Temperature	-20°C/-4°F to 60°C/140°F		
Storage Temperature	- 40°C/- 40°F to 85°C/185°F		
Humidity	5-95%		
Lifetime Rating	>100,000 hrs		
Moisture and Dust Rating	Suitable for dry and damp locations		

SAFETY AND EMC COMPLIANCE

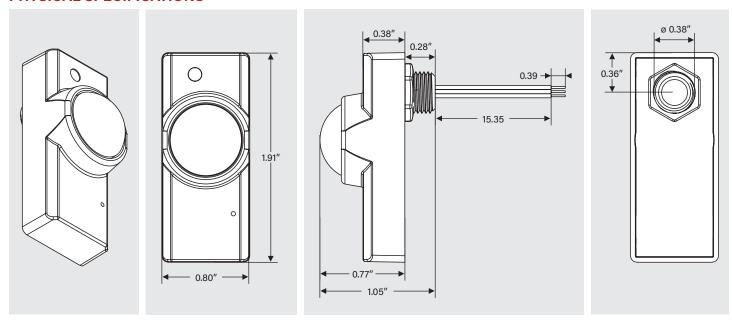
UL/cUL	UL8750, UL2043
FCC	Part 15.247



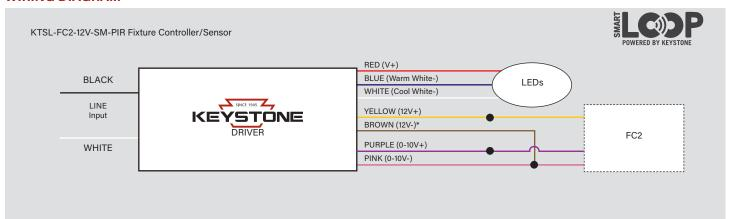


KTSL-FC2-12V-SM-PIR INTEGRATED FIXTURE CONTROLLER

PHYSICAL SPECIFICATIONS



WIRING DIAGRAM



*Brown wire may not be present on some Keystone LED drivers. If no brown wire, the 12V- is shared through the pink 0-10V- connection. For more information, please contact Keystone Technologies.

WIRE SPECIFICATIONS

Name	Function	Color	Gauge	Type	Length	Strip Length
+12V	Aux Power	Yellow		Stranded	15.35"	0.39"
10V+	Dimming Level	Purple	22AWG			
10V-	Low Voltage Common	Pink				

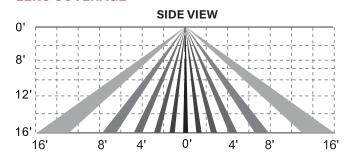


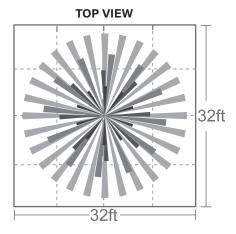


KTSL-FC2-12V-SM-PIR

INTEGRATED FIXTURE CONTROLLER

LENS COVERAGE





FACTORY RESET

If a controller is assigned to another region, it will not appear when searching for new fixtures. Perform the following power cycle sequence to factory reset the controller:

- 1. Power on for 1 second, then off for 10 seconds.
- 2. Power on for 1 second, then off for 10 seconds.
- 3. Power on for 1 second, then off for 10 seconds.
- 4. Power on for 10 seconds, then off for 10 seconds.
- 5. Power on for 10 seconds, then off for 10 seconds.
- 6. Turn the fixture back on. The device should now be decommissioned and ready to add to a region.

ORDERING INFORMATION

ORDER CODE	PACK QTY.	EASY CODE	UPC
KTSL-FC2-12V-SM-PIR	54	TCM-01	843654135236

CATALOG NUMBER BREAKDOWN

KTSL-FC2-12V-SM-PIR

- 1 Keystone Technologies SmartLoop
- **2** Fixture Controller
- 3 Design Style 2
- 4 Low Voltage
- **5** Surface Mount
- 6 PIR Sensor Type