



#### **DESCRIPTION**

PIR Occupancy/Daylight Sensor | Pre-wired for Quick Installation | Performance Parameters Set by Remote Control (sold separately)

INPUT VOLTAGE: 12Vdc ± 2Vdc

**OUTPUT VOLTAGE:** 0-10Vdc

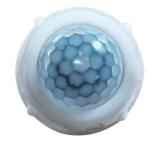
TRANSMIT POWER: < 0.5mW max.











#### **PRODUCT FEATURES**

- Screw-in form factor to work with many different Keystone fixture types. Removes need for any additional control wiring
- Partial discharge (PD) dual-technology differentiates artificial light brightness from natural light and automatically turns off light when ambient brightness exceeds preset lux level
- PIR sensing technology detects motion in the coverage area and automatically turns off light when motion is no longer detected
- Powered by Keystone 0–10V dimming LED driver
- Adjustable performance parameters set by Keystone remote control (sold separately)
- Ambient operating temperature: -30°C/-22°F to 60°C/140°F

#### PERFORMANCE SPECIFICATIONS

							Adjustable Settings				
Input Voltage	Input Current	Output Voltage	Stand-By Power	Max Mounting Height	<b>Detection Angle</b>	Detection Range	Brightness	Hold Time	Daylight Threshold	Stand-By Time	Stand-By Dim Level
12Vdc	30mA	0-10V	<0.5W	40 ft (ceiling mount)	Ceiling mount: 360° Wall mount: <120°	Ceiling mount: ø 46 ft max	70% 80% 90% 100%	10 sec 1 min 10 min 30 min	10 Lux 30 Lux 50 Lux 100 Lux Disable	1 min 30 min 60 min	10% 20% 30% 50%

#### **FACTORY PRESETS**

Catalog Number	Brightness	Hold Time	Daylight Threshold	Stand-By Time	Stand-By Dim Level	
KTS-PIR3-12V-PKO/G2	100%	10 min	Disable	00	50%	

#### **STARTUP BEHAVIOR**

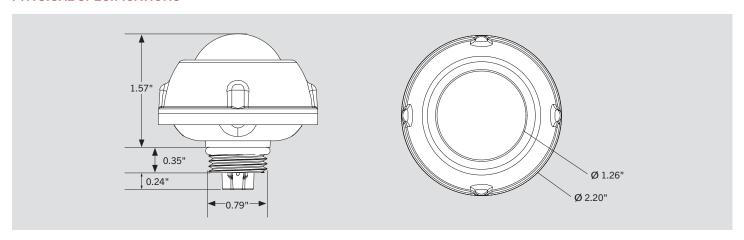
When fixture power is applied, the below startup sequence occurs

- 1. Light output 100%, red indicator on
- 2. After 10s, red indicator off
- 3. After 40s more, light output to 50% level
- 4. Sensor is now ready for normal operation





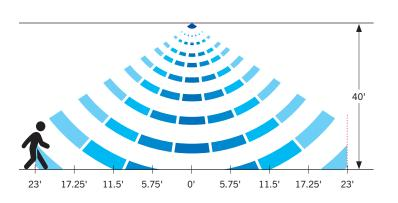
### **PHYSICAL SPECIFICATIONS**



#### **DETECTION COVERAGE**

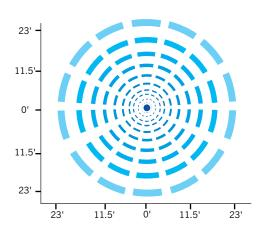
#### **CEILING MOUNT (Side View)**

Detection angle: 360° Detection range: Ø 46' max. Mounting height: 40' max.



### **CEILING MOUNT** (Top View)

Detection angle: 360° Detection range: Ø 46' max. Mounting height: 40' max.







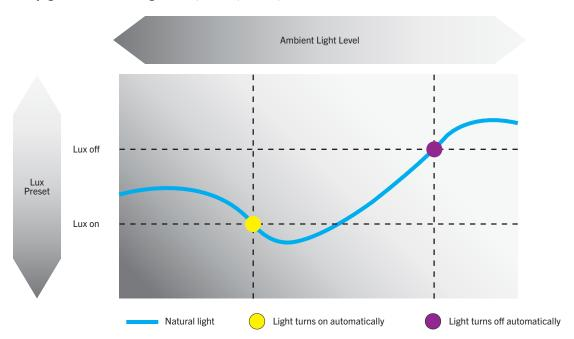
#### LUX ON/OFF SETTING

#### **FUNCTION**


Partial discharge (PD) dual-technology differentiates artificial light brightness from natural light and automatically turns off light when ambient brightness exceeds preset lux level.

Lux-Off function preconditions:

- Stand-by period setting: ∞
- Stand-by dimming level setting: 10%, 20%, 30%, or 50%
- Daylight threshold setting: 10 Lux, 30 Lux, 50 Lux, or 100 Lux



#### **APPLICATION**



Light automatically on when ambient brightness is lower than preset lux level.



With insufficient ambient brightness, light dims to 100% when motion detected



Light dims to stand-by level if no motion is detected after hold time.



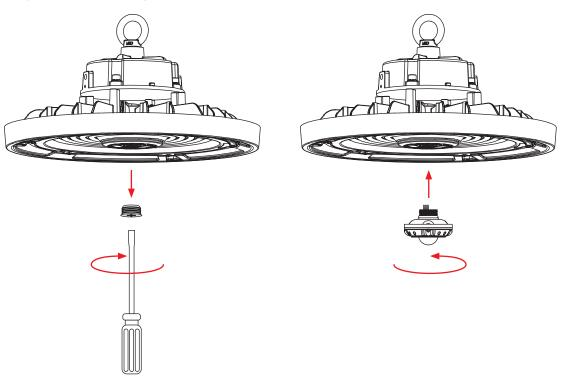
Light off when ambient lux level is higher than preset lux amount.





### **INSTALLATION**

- 1. Ensure power is off to the fixture.
- 2. Remove 1/2" knock-out (KO) plug.
- 3. Screw in sensor head. (see illustrations below)



- 4. Re-connect power when ready.
- 5. Program desired settings as needed with Keystone Remote Control.

#### **ACCESSORY** (SOLD SEPARATELY)

#### REMOTE CONTROL

Catalog Number	Description	UPC	Easy Code	
KTS-MW3-REMOTECONTROL	Remote Control for KTS-PIR3-12V-PKO /X Sensors, Sets/adjusts all sensor performance parameters	843654132020	XSR-61	







## KTS-PIR3-12V-PKO/G2

LED PASSIVE INFRARED (PIR) OCCUPANCY/DAYLIGHT SENSOR

### **ORDERING INFORMATION**

ORDER CODE	PACK QTY.	UPC	Easy Code
KTS-PIR3-12V-PKO/G2	1	843654146447	GLF-99

#### **CATALOG NUMBER BREAKDOWN**

KTS-PIR3-12V-PKO/G2

- 1 Keystone Technologies Sensor
- 2 Passive Infrared Sensor Form Factor
- 3 Input Voltage—12V
- 4 Pin Connection
- 5 Knock Out
- 6 Generation 2