





### KT-WDLED12-6A-9CSF-FDIM-G

6" LED GIMBAL DOWNLIGHT

#### **DESCRIPTION**

6" LED Gimbal Downlight |
Color Select Technology |
Remote Driver with Built-in Junction Box

#### **APPLICATION**

Ideal for residential, hospitality, retail, office, and other retrofit and new construction applications















#### **PRODUCT FEATURES**

- Ideal for new construction, remodel, and retrofit applications
- Gimbal construction features up to 25° vertical tilt, 355° horizontal rotation
- Keystone Color Select technology offers SKU reduction and allows for easy, on-the-job adjustments
- Powered by Keystone TRIAC dimming LED driver, 10–100% dimming
- Utilizes a remote driver with built-in junction box and quick disconnect; Eliminates the need for a traditional, multi-piece fixture setup
- Suitable for use in wet locations
- Airtight and Type IC-rated
- Ambient operating temperature: -30°C/-22°F to 40°C/104°F
- Power factor: >0.90
- THD: <20%
- LED chip lifetime: L70 >50,000 hrs @ 25°C/77°F ambient fixture temp
- CEC Compliant Flicker Rate (CEC JA10 std.)
- FCC Part 15, Subpart B, Class B

#### PERFORMANCE SPECIFICATIONS

Catalog Number	Input Voltage	Wattage	CCT (Selectable)*	Lumen Output	Efficacy	CRI	Power Factor	Beam Angle	Lifetime
KT-WDLED12-6A-9CSF-FDIM-G	120V	12W	2700K	950	79 lm/W			110°	50,000 hrs
			3000K	1,000	83 lm/W				
			3500K	1,035	86 lm/W	>90	>0.9		
			4000K	1,050	88 lm/W				
			5000K	1,035	86 lm/W				

<sup>\*</sup>Preset to 3000K

Color Uniformity: CCT (Correlated Color Temperature) range as per guidelines outlined in ANSI C78.377-2017



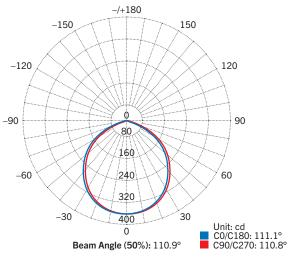




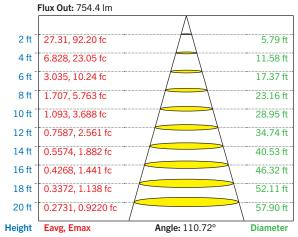
## KT-WDLED12-6A-9CSF-FDIM-G 6" LED GIMBAL DOWNLIGHT

#### PHOTOMETRIC SPECIFICATIONS

#### **POLAR CANDELA DISTRIBUTION**

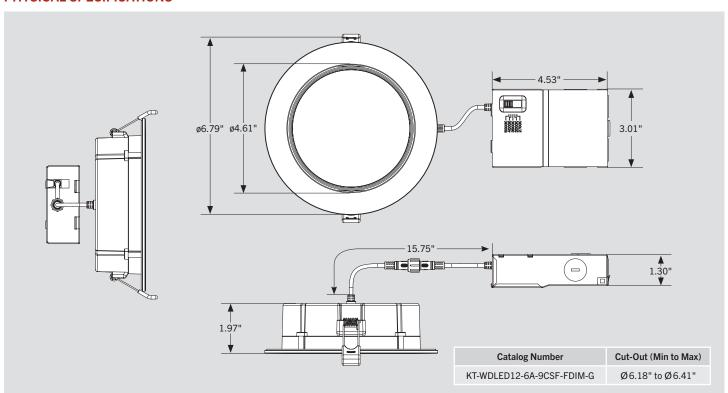


#### **LUX DISTANCE CURVE**



Curves show illuminated area and average illumination when lamp is at various distances.

#### **PHYSICAL SPECIFICATIONS**





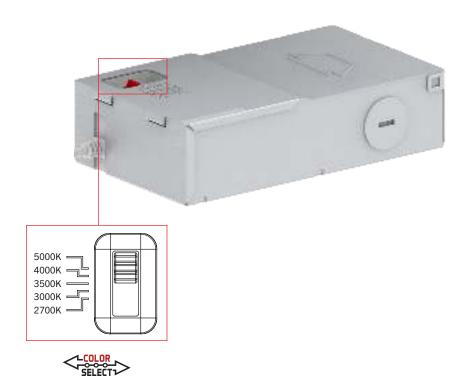


# KT-WDLED12-6A-9CSF-FDIM-G

#### **COLOR SELECT (CCT) ADJUSTMENT**

This fixture is equipped with field-adjustable Keystone Color Select technology.

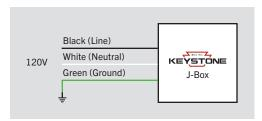
- 1. Ensure power is off to the fixture.
- 2. Adjust dip switch to desired setting.



#### **COLOR SELECT ADJUSTMENT SWITCH**

Set dip switch to adjust CCT between 2700K, 3000K, 3500K, 4000K, and 5000K. Fixture comes preset at 3000K.

#### **WIRING DIAGRAM**









# KT-WDLED12-6A-9CSF-FDIM-G 6" LED GIMBAL DOWNLIGHT

#### **OPTIONAL ACCESSORIES** (sold separately)


#### **GOOF RING**

Catalog Number	Description	UPC	Easy Code
KT-WDLED-6AB-GOOF	Goof Ring for 6A/6B LED Circa Downlights; 8" outer diameter	843654139654	MKE-35



#### **NEW-CONSTRUCTION PLATE**

Catalog Number	Description	UPC	Easy Code
KT-WDLED-PLATE-2	New Construction Mounting Plate for all A and B LED Circa Downlights for joist and T-grid installations	843654139791	FZT-71



#### **EXTENSION CABLES**

Catalog Number	Description	UPC	Easy Code
KT-WDLED-EC-6	6' Extension Cord for LED Circa Downlights	843654139739	GOK-14
KT-WDLED-EC-12	12' Extension Cord for LED Circa Downlights	843654139746	ECE-88
KT-WDLED-EC-20	20' Extension Cord for LED Circa Downlights	843654139753	JLM-06



#### **METAL-CLAD CABLE**

Catalog Number	Description	UPC	Easy Code
KT-MC-NP-1-18/3	Metal-Clad Cable for LED Recessed Downlights; No plug; UL 16AWG 18/3 wire (live, neutral, ground)	843654139777	AYT-71







### KT-WDLED12-6A-9CSF-FDIM-G

6" LEDGIMBAL DOWNLIGHT

#### **ORDERING INFORMATION**

Catalog Number	Pack Qty.	UPC	Easy Code
KT-WDLED12-6A-9CSF-FDIM-G	1	843654154664	MNJ-26

#### **CATALOG NUMBER BREAKDOWN**

### KT-WDLED12-6A-9CSF-FDIM-G

2 5 6 1 Keystone Technologies 2 Fixture Type 5 Size 6 Style/Design Designation 2 Fixture Type WD Wafer Downlight 6 Series A 6" Nominal 3 LED Technology 4 Maximum Wattage 7 CRI 9 Color Select Designation 10 Dimming 5 Size 9 90 2700K, 3000K, 3500K, 4000K, 5000K FDIM Phase Dimming

- 6 Style/Design Designation
- 7 CRI
- 8 Color Select Technology
- 9 Color Select Designation
- 10 Dimming
- 11 Gimbal Construction